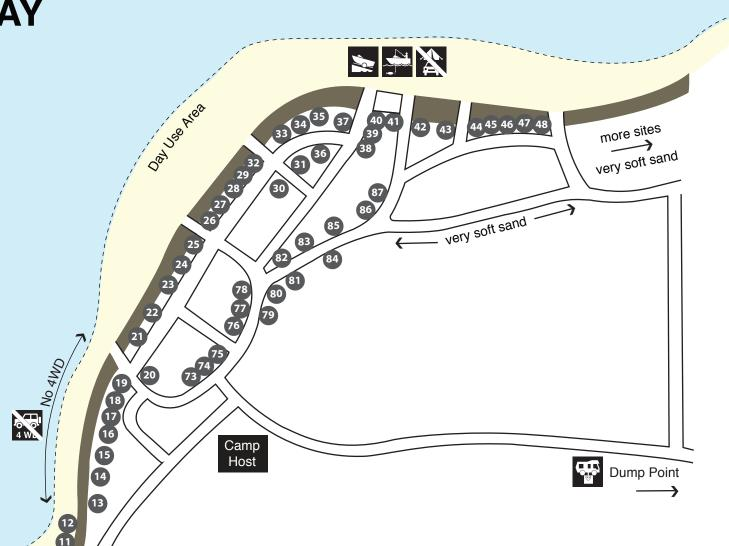
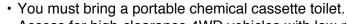
SOUTH LEFROY BAY Ningaloo Coast World Heritage Area Generators allowed

Dogs allowed and must be on a leash and under control at all times Legend Campsite **Boat Fishing Permitted** Small Boat Launch **Dump Point** Four-Wheel Drive Only Road No Camping Camp Host Dune Beach **Beach Access** No 4WD



Conditions of Entry



 Access for high-clearance 4WD vehicles with low-range gears only. Reduce tyre pressure for soft sand access track. No facility to reinflate tyres on exit.



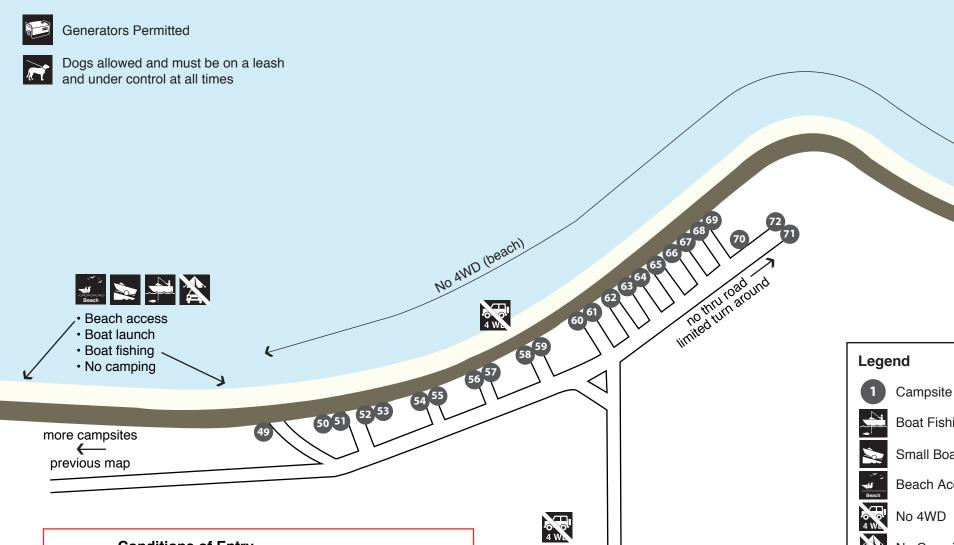
No 4WD

6 (a) 4 W. very soft sand

Map not to scale

SOUTH LEFROY BAY

Ningaloo Coast World Heritage Area




Conditions of Entry

· You must bring a portable chemical cassette toilet..

 Access for high-clearance 4WD vehicles with low-range gears only. Reduce tyre pressure for soft sand access track. No facility to reinflate tyres on exit.





Map not to scale